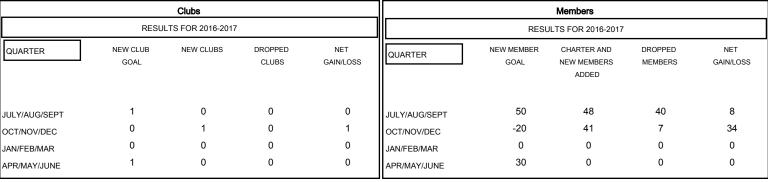


MONTHLY MEMBERSHIP PROGRESS REPORT

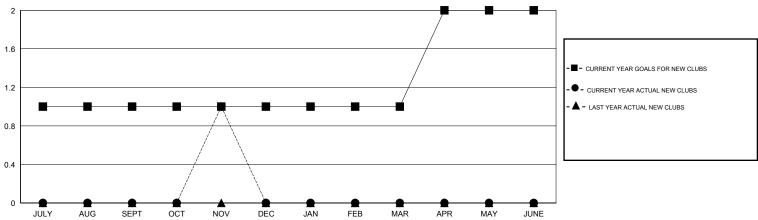
District 26 M5

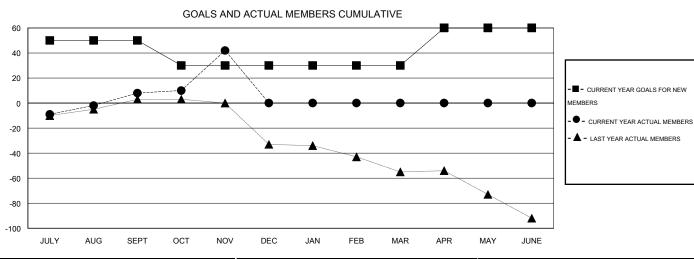
Results as of: 11/30/2016

GMT: HAL GRIFFIN LOCATION MISSOURI GMT CA 1



GOALS AND ACTUAL NEW CLUBS CUMULATIVE





| DROPPED CLUBS: 0 | | 22 CLUBS OF 51 ADDED 1 OR MORE NEW MEMBERS | GENDER DISTRIBUTION MALE 836 (68.58%) | | |
|----------------------|---------|---|--|--------------|-----|
| DROPPED MEMBERS | | | FEMALE | 383 (31.42%) | |
| DECEASED | 10 | CLICK HERE FOR HEALTH ASSESSMENT DATA | FAMILY UNIT MEMBERS | | 275 |
| CLUB CANCELLED OTHER | 0 38 | | HEAD OF HOUSEHOLD | | 134 |
| TOTAL | 48 | | NON-HEAD OF HOUSEHOLD | | 141 |